LAMESA, TEXAS Market Guide

City Contact Information

Mona Ferguson

Executive Director Lamesa Texas director@lamesadevelopment.org

123 Main Avenue Lamesa, Texas 79331

(806) 872-2207 Main

Demographics



15,257



\$46,428

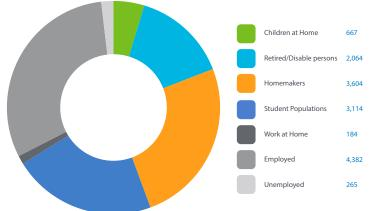
3.32%

Peer Analysis

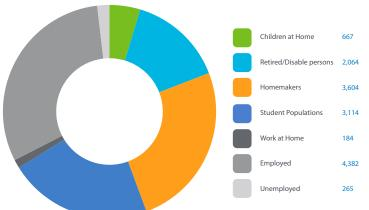
The Peer Analysis, built by Retail Strategies along with our analytics partner (Tetrad), identifies analogue retail nodes within a similar demographic and retail makeup. The Peer Analysis is derived from a 10 minute drive time from major comparable retail corridors throughout the country. The variables used are population, income, daytime population, market supply and gross leasable area. The following are retail areas that most resemble this core city:

Peer Trade Areas

Eustace, TX 306 Us Highway 175 W 5419 Us Highway 190 E Livingston, TX Brookshire, TX 3034 Fm 359 Rd 2100 State Highway 16 S Graham, TX 309 E W M Watson Blvd Daingerfield, TX Port Isabel TX 1740 Highway 100 Zapata, TX 132 S Us Highway 83



Daytime Population 14,280 (Custom Trade Area)



GAP Analysis \$35,037,652 (Custom Trade Area)

The Gap Analysis is a summary of the primary spending Gaps segmented by retail category. It measures actual consumer expenditures within the City's trade area and compares it to the potential retail revenue generated by retailers in the same area. The difference between the two numbers reflects leakages, or the degree to which consumers travel outside the community for certain retail goods and services. The Gap analysis is a useful tool to gauge retail supply and demand within the community.



Focus Categories

The top categories for focused growth in the municipality are pulled from a combination of leakage reports, peer analysis, retail trends and real estate intuition. Although these are the top categories, our efforts are inclusive beyond the defined list.

Let us know how we can help you find a site!





& Garden



Merchandise



Clothina & Accessories



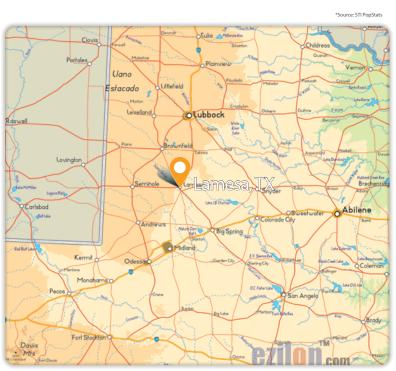
15 Minute DT

12,472

11,626

\$44,027

11,828



5 Minute DT

7.034

7,511

8,751

\$45,406

2019 Estimated Population

Daytime Population

Median HH Income

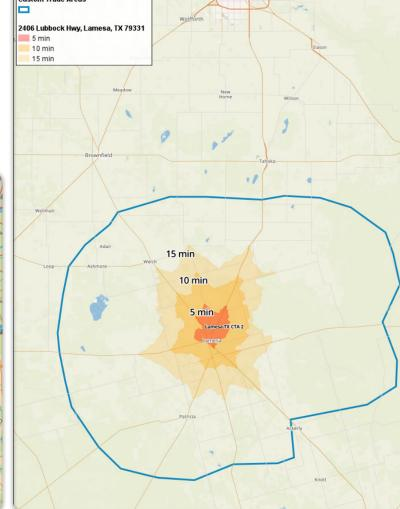
Number of Households

10 Minute DT


12,012

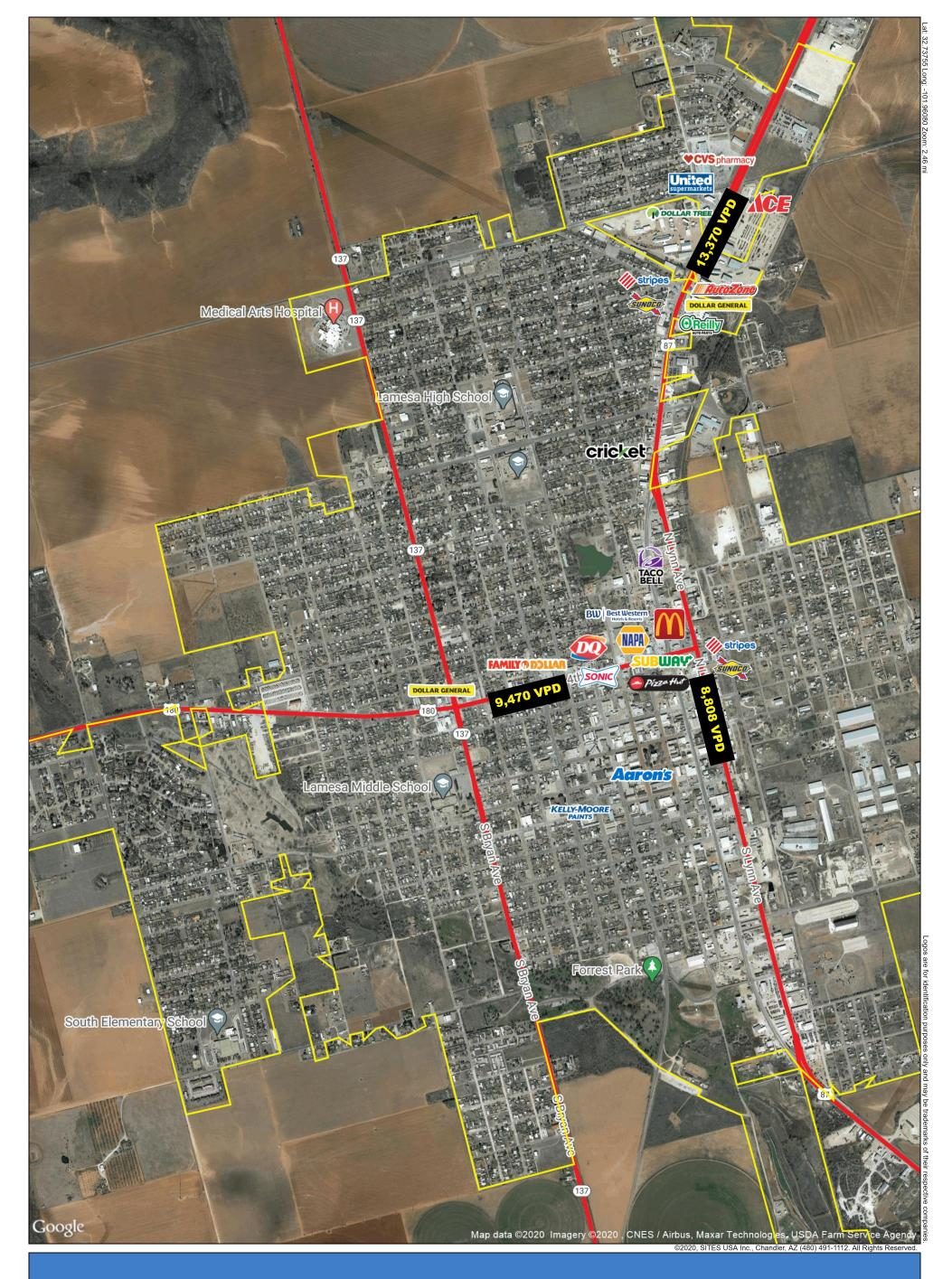
\$43,525

11,461









LAMESA, TEXAS

Major Retail & Restaurants

